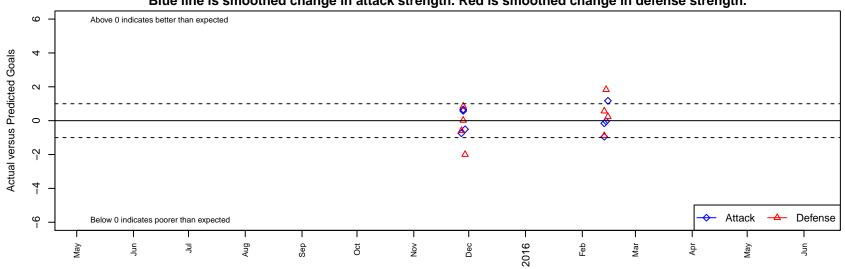
EPCSL Southwest Rush 99 B98

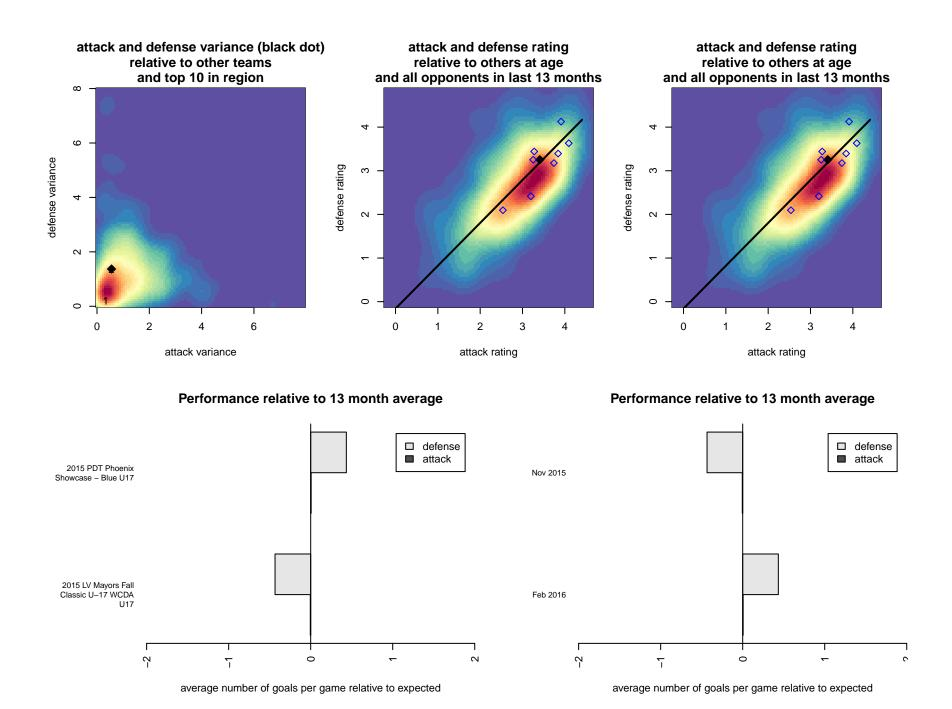
, TX B98 total strength=1761 attack=30.21 defense=25.87 alt names used: EPCSL SOUTHWEST RUSH 99 (TXS) EPCSL SOUTHWEST RUSH 99 (TXS) Venues played: 2015 LV Mayors Fall Classic U–17 WCDA U17 2015 PDT Phoenix Showcase – Blue U17

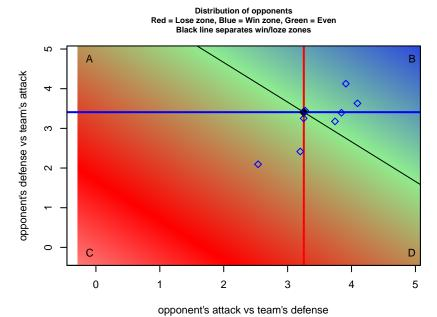
EPCSL Southwest Rush 99 B98

Dots are actual minus expected GF (blue circles) and GA (red triangles).

Blue line is smoothed change in attack strength. Red is smoothed change in defense strength.







olot. A=Neither has attack advantage, B=Opponent has both attack and defense advantage, C=Opponent has both attack and defense disadvantage, D=Both have

date	home		away		venue	pred.home	pred.away
2016-02-15	Rio Rapids SC B98	1	EPCSL Southwest Rush 99 B98	2	2015 PDT Phoenix Showcase - Blue U17	1.23	0.82
2016-02-14	Rio Rapids SC B99	0	EPCSL Southwest Rush 99 B98	1	2015 PDT Phoenix Showcase - Blue U17	1.83	1.04
2016-02-13	EPCSL Southwest Rush 99 B98	3	Colorado Storm 99 South Yellow B98	0	2015 PDT Phoenix Showcase - Blue U17	3.95	0.57
2016-02-13	EPCSL Southwest Rush 99 B98	1	Crossfire Premier B B98	2	2015 PDT Phoenix Showcase - Blue U17	1.16	1.11
2015–11–29	Santa Barbara SC White B98	4	EPCSL Southwest Rush 99 B98	0	2015 LV Mayors Fall Classic U-17 WCDA U1	2.00	0.51
2015–11–28	San Diego SC Academy Navy B98	1	EPCSL Southwest Rush 99 B98	2	2015 LV Mayors Fall Classic U-17 WCDA U1	1.84	1.34
2015–11–28	EPCSL Southwest Rush 99 B98	3	Players 99 Elite B98	1	2015 LV Mayors Fall Classic U-17 WCDA U1	2.42	1.02
2015–11–27	WPFC Black B98	3	EPCSL Southwest Rush 99 B98	0	2015 LV Mayors Fall Classic U-17 WCDA U1	2.41	0.74